


Waste and Recycling Guide 2025–2026



Kitchen caddy instructions

Your kitchen caddy is used to collect food scraps in the kitchen before you place them in your FOGO bin.



Caddy

Line the caddy with your compostable liner or use without a liner.



Food scraps

Place all your food scraps in the caddy and other compostable material like coffee grounds and paper towels.



Bins

After 2-3 days, or once the liner is full, place it into your FOGO bin. Food scraps can also be placed loosely in the bin.



For more information visit:

belmont.wa.gov.au/fogo

Bins out for collection

Place bins out by 6am on collection day with wheels nearest to your house.

Placing your bins correctly

- Please place two bins out for collection each week
- Keep bins 1 metre clear of obstructions e.g. cars, walls, posts.
- Place bins with wheels nearest to your house.
- Make sure your bin is not too heavy. If it weighs over 70kg it will not be collected.
- Make sure your bin is not overflowing and the lid is properly closed.



Properties without FOGO, such as Commercial and some multi-unit/high density dwellings, should present their waste bin every week.



Household service queries (Veolia)

- \$ 9350 7182
- belmont.anz@veolia.com

Find my bin day online

belmont.wa.gov.au

For missing or damaged bins (Veolia)

\$ 9350 7182

Bin instructions

What can I put in my bins?

FOGO bin Green lid - Collected weekly Food scraps Vegetables and fruit scraps Meat and dairy scraps Coffee grounds Bread Seafood including shells Eqashells Garden waste FOGO Grass clippings, plant cuttings, leaves, flowers and weeds, small branches, twigs. × NO plastic bags NO nappies X NO glass X NO packaged food waste X



Caddy liners

Certified Australian Standard compostable liners (look for the seedling logo)



Download the free Recycle Right app from the App Store, Google Play or visit recycleright.wa.gov.au



Recycling bin

Yellow lid – Collected fortnightly

- Glass bottles and jars (remove lids)
- Steel and aluminium cans (empty)
- Paper
- Newspapers and magazines
- Cardboard (flattened)
- Plastic bottles and containers (remove lids)
- Milk and juice cartons
- NO UHT (long-life) cartons
- × NO nappies
- × NO shredded paper
- × NO soft plastics
- × NO polystyrene
- × NO aerosols/gas cylinders
- × NO batteries
- × NO poisons

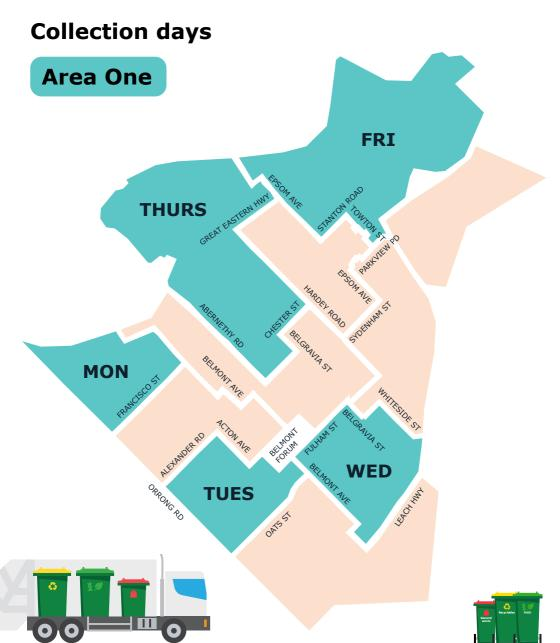


General waste bin Red lid – Collected fortnightly

- Nappies
- UHT (long-life) cartons
- Old clothing and textiles
- Soft, scrunchable plastics
- Hygiene and sanitary products
- Disposable coffee cups
- ✓ Kitty litter
- NO construction or building materials
- × NO household hazardous waste
- × NO hot ashes
- × NO motor oil
- × NO aerosols/gas cylinders
- × NO batteries
- × NO poisons
- NO food scraps (Properties without FOGO bins)
- NO garden waste (Properties without FOGO bins)

To be sure you are placing the right thing in the right bin, check the A-Z guide at the end of this booklet. For more information on waste, recycling and household hazardous waste, visit recycleright.wa.gov.au or download the App.

What can I put in my bins?



Collection schedule 2025–2026

JULY 2025											
S	М	т	W	т	F	S					
		1	2	3	4	5					
6	7	8	9	10	11	12					
13	14	15	16	17	18	19					
20	21	22	23	24	25	26					
27	28	29	30	31							

AUGUST 2025											
S	М	Т	W	Т	F	S					
					1	2					
3	4	5	6	7	8	9					
10	11	12	13	14	15	16					
17	18	19	20	21	22	23					
24	25	26	27	28	29	30					
31											

SEPTEMBER 2025										
S	М	т	W	т	F	S				
	1	2	3	4	5	6				
7	8	9	10	11	12	13				
14	15	16	17	18	19	20				
21	22	23	24	25	26	27				
28	29	30								

OCTOBER 2025									
S	М	т	W	т	F	S			
			1	2	3	4			
5	6	7	8	9	10	11			
12	13	14	15	16	17	18			
19	20	21	22	23	24	25			
26	27	28	29	30	31				

	NO	VEN	1BE	r 20)25	
S	М	Т	W	т	F	S
						1
2	3	4	5	6	7	8
9	10	11	12	13	14	15
16	17	18	19	20	21	22
23	24	25	26	27	28	29
30						

DECEMBER 2025											
S	М	т	W	Т	F	S					
	1	2	3	4	5	6					
7	8	9	10	11	12	13					
14	15	16	17	18	19	20					
21	22	23	24	25	26	27					
28	29	30	31		\wedge						

JANUARY F₩ s м w Т s т

	EE	DDI		Y 20	26	
C				1 ZU -	20	6
S	М	-	W	-	F	S
1	2	3	4	5	6	7
8	9	10	11	12	13	14
15	16	17	18	19	20	21
22	23	24	25	26	27	28

Bin collected a day later due to public holiday

	MARCH 2026									
S	М	Т	W	Т	F	S				
1	2	3	4	5	6	7				
8	9	10	11	12	13	14				
15	16	17	18	19	20	21				
22	23	24	25	26	27	28				
29	30	31								

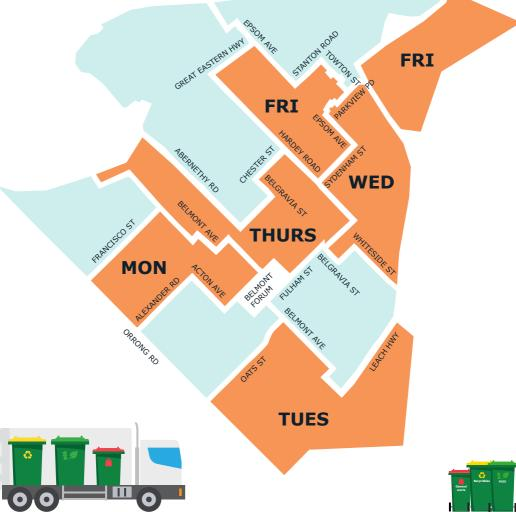
	APRIL 2026							MAY 2026								JU
	М	Т	W	Т	F	s	S	М	т	W	Т	F	S	S	М	Т
			1	2	3	4						1	2		1	2
5	6	7	8	9	10	11	3	4	5	6	7	8	9	7	8	9
12	13	14	15	16	17	18	10	11	12	13	14	15	16	14	15	16
19	20	21	22	23	24	25	17	18	19	20	21	22	23	21	22	23
26	27	28	29	30			24	25	26	27	28	29	30	28	29	30
							31									
I	Drop-	-off d	lays		Gene	eral V	Vaste		Recy	cling		Bin	collec	ted a c	lay la	ater

JUNE 2026											
S	М	Т	W	Т	F	S					
	1	2	3	4	5	6					
7	8	9	10	11	12	13					
14	15	16	17	18	19	20					
21	22	23	24	25	26	27					
28	29	30									

Bin collected a day later due to public holiday

Bin collection schedule - AREA ONE

Collection days Area Two GREATERSTRATION TO THE STRATTON TO THE STRATT TO THE STRATTON TO THE STRATTON TO THE



Collection schedule 2025–2026

JULY 2025										
S	М	Т	W	Т	F	S				
		1	2	3	4	5				
6	7	8	9	10	11	12				
13	14	15	16	17	18	19				
20	21	22	23	24	25	26				
27	28	29	30	31						

AUGUST 2025											
S	М	т	W	F	S						
					1	2					
3	4	5	6	7	8	9					
10	11	12	13	14	15	16					
17	18	19	20	21	22	23					
24	25	26	27	28	29	30					
31											

SEPTEMBER 2025						
S	М	т	W	т	F	S
	1	2	3	4	5	6
7	8	9	10	11	12	13
14	15	16	17	18	19	20
21	22	23	24	25	26	27
28	29	30				

OCTOBER 2025							
S	М	т	W	Т	F	S	
			1	2	3	4	
5	6	7	8	9	10	11	
12	13	14	15	16	17	18	
19	20	21	22	23	24	25	
26	27	28	29	30	31		

NOVEMBER 2025								
S	М	Т	W	Т	F	S		
						1		
2	3	4	5	6	7	8		
9	10	11	12	13	14	15		
16	17	18	19	20	21	22		
23	24	25	26	27	28	29		
30								

DECEMBER 2025						
S	М	Т	W	Т	F	S
	1	2	3	4	5	6
7	8	9	10	11	12	13
14	15	16	17	18	19	20
21	22	23	24	25	26	27
28 29 30 31						

JANUARY S М w т F S т

FEBRUARY 2026							
S	М	Т	W	Т	F	S	
1	2	3	4	5	6	7	
8	9	10	11	12	13	14	
15	16	17	18	19	20	21	
22	23	24	25	26	27	28	

Rin	collected	a da	v lator	duo to	nublic	holiday
DIII	collected	a ua	y later	uue to	public	nonuay

MARCH 2026							
S	М	Т	W	Т	F	S	
1	2	3	4	5	6	7	
8	9	10	11	12	13	14	
15	16	17	18	19	20	21	
22	23	24	25	26	27	28	
29	30	31					

	4	APR	IL 2	2026	5		
	М	Т	W	Т	F	S	
			1	2	3	4	
5	6	7	8	9	10	11	
12	13	14	15	16	17	18	
19	20	21	22	23	24	25	
26	27	28	29	30			
[Drop-	off d	ays		Gene	eral Wa	

	F	S	S	М	Т	W	Т	F	S
	3	4						1	2
	10	11	3	4	5	6	7	8	9
,	17	18	10	11	12	13	14	15	16
	24	25	17	18	19	20	21	22	23
			24	25	26	27	28	29	30
			31						
	Gene	eral W	aste	1	Recy	cling		Bin	colle

MAY 2026

JUNE 2026							
S	М	Т	W	т	F	S	
	1	2	3	4	5	6	
7	8	9	10	11	12	13	
14	15	16	17	18	19	20	
21	22	23	24	25	26	27	
28	29	30					

Recycling Bin collected a day later due to public holiday

Bin collection schedule - AREA TWO

Bulk bins

To order a bulk bin or on demand collection, visit belmont.wa.gov.au or call the City of Belmont's waste contractor, Veolia, on 9350 7182. Veolia will take your bulk bin order and provide a reference number over the phone. Waiting times can vary according to demand.

Green or white bulk bins

Most residential properties (except for medium and high density residential) within the City are entitled to four free bulk bins each financial year. You can choose between white bins for household material and green bins for garden waste.

Using the green bins for green waste such as branches, fronds, prunings and lawn clippings (not turf or sods) is a great way to reduce landfill as your green waste will be made into mulch.

- Weekday white bulk bins, are usually delivered on either Monday and will remain on site until Friday.
- Weekend white bulk bins, are usually delivered on a Wednesday or Friday and will remain onsite over 5 days.
- **Green bulk bins** will be delivered on a Tuesday or Thursday and removed the following Tuesday or Thursday.

Bulk bin tips:

- Leave the bin where it has been placed by the Veolia driver.
- Keep the area around the bin clear so the Veolia driver can easily remove the bin.
- If a bin needs to be emptied by the City due to misuse, you will be responsible for costs incurred.
- Do not fill the bulk bin over the top of the bin edge.
- Do not have contents sticking out at angles above the top of the bin as this can interfere with the truck's lifting equipment.

If you need to dispose of much bulkier items, you may be eligible to exchange one bulk bin entitlement for a waste disposal voucher to the Ranford Road Resource Recovery and Waste Transfer Station (6X4 trailer). The location of the facility and other details are shown on the waste disposal voucher.

Waste disposal vouchers can be collected at the City of Belmont's Civic Centre at 215 Wright Street, Cloverdale. Please note, waste disposal vouchers cannot be used for asbestos, mattresses or tyres.

White bulk bin for general waste



Accepted items include:

- General household material
- Bulky household items
- Furniture (except lounge suites)
- Junk (too large for red-top bin)
- Timber (treated pine and other)
- Toys (damaged)

Not accepted:

- × Greenwaste
- × Mattresses

Greenwaste bulk bin for greenwaste only



Accepted items include:

- Loose greenwaste including palm fronds
- Leaves and prunings (up to 150cm in length and 15cm in diameter)
- Flowers and bedding plants
- Weeds and grass clippings (no lawn sods)

Not accepted:

As this material is made into mulch, do not place greenwaste in plastic bags or contaminate the bin with non-green material.

What you cannot put in either bulk bin:

- × Asbestos
- × Hazardous waste of any kind (chemicals and medical waste)
- × Liquid waste of any kind
- × Car parts including tyres
- $\pmb{\times}$ Builders waste including bricks, pavers, sand, tiles and concrete
- Fridges and freezers
- × Lawn with soil and sand
- × E-waste (TVs, computers, cables etc.)

Bulk bins

Household hazardous waste

There are many household waste and recyclable items that cannot be placed in either your General Waste Bin or your Recycling Bin. These products are classed as Household Hazardous Waste (HHW). HHW items including aerosol cans and batteries cause fires in collection vehicles and material sorting facilities, so must not be placed in either of your kerbside bins.

HHW can be safely disposed of for free at the Ranford Road Resource Recovery and Waste Transfer Station.

- Up to 20kg/L per material type
- No commercial quantities

For a full list of Household Hazardous Waste and disposal options, see the Waste and Recycling Option A-Z page of this Guide.

For more information visit wastenet.net.au or call 1300 422 664.



On demand collection service

If you are a resident in the City of Belmont, you can request a collection of up to four items every financial year.

- Fridge or freezer
- Bed base
- Mattress
- Lounge suite
- Other white good item (e.g. stove, washing machine)
- BBQ (no gas cylinders)

Please note, you cannot bring allocations forward from the next

financial year or carry over unused allocations into the following financial year.

To book a collection visit belmont.wa.gov.au, email belmont.anz@veolia.com or call Veolia on 9350 7182 (between 7:30am and 5pm weekdays).

Please leave any items you have booked to be collected in a visible location near the front of your property line but not on your verge a couple of days before your scheduled collection day.

Drop-off days



180 Planet Street, Carlisle

Asbestos

- When: Sunday 14 September 2025
- and Sunday 8 March 2026
- Time: 9am to 1pm

Accepted items include:

- A maximum of six fence sheets will be accepted.
- Sheets must be wrapped flat, taped and bound in black builders' plastic.

White goods/E-waste

When: Saturday 5 July 2025, Sunday 21 September 2025, Saturday 6 December 2025 and Sunday 15 March 2026

Time: 9am to 1pm

Accepted items include:

- Fridges and freezers
- Air conditioners
- Dishwashers
- Ovens/Microwave ovens
- Washing machines and dryers
- Bicycles, barbecues, safes, roller shutters and scrap metal
- Batteries
- Cameras
- Computers, laptops, and tablets (**Remember to save and delete any personal data or documents from your devices before dropping it off**)
- Gaming console

- Computer peripherals and accessories
- Light Globes
- Mobile phones
- Monitors
- Printers
- Remote controls (without batteries)
- Server Equipment
- Small household appliances
- Speakers
- 🗸 TVs
- VCRs and DVD players

Not accepted items:

× NO commercial equipment

Also accepted on both Asbestos and White Goods drop-off days:

- Mattress and bed bases (all sizes)
- Vehicle batteries
- Plate glass
- Engine oil (maximum 60L in containers no larger than 20L each)
- E-waste
- ✓ Polystyrene
- Cardboard
- Aerosols

**Note: It is important to save and delete any personal data or documents from your devices before dropping it off. The City of Belmont does not accept any liability for your personal data or documents stored in your device once it is dropped off at the dropoff days.

Hazardous waste, on demand collections and drop-off days

Waste and recycling options A-Z

Item	Op	tions	5
Acids - NOTE: some	5	14	
facilities cannot accept			
hydrofluoric acid – call to check			
	E		
Aerosols – cans – empty, CFC-based, paints,	5		
lacquers, pesticides etc.			
Alkalis	5		
Aluminium cans and	2	12	
drink cans			
Aluminium foil – clean,	2		
scrunched into a 5cm ball			
Animal droppings	3	4	
(domestic pets only - in a			
compostable liner)			
Asbestos – wrapped	6	14	
Baskets – cane and plastic	1		
Batteries – household	10	5 1	5
only			
Batteries – vehicle	6	11 1	.4
Bed linen	1	7	
Black plastic sheeting	1		
Bleaches	5		
Books	1	7	
Bottles – please remove	2	12	
lids			
Bottle lids	1	12	
Branches - large	6	11 1	.3
Bubble wrap	1		
Building and demolition	6	11	
waste			
Car parts/bodies	6	11	
Cardboard (flattened)	2	6 1	4
Cassette tapes	1	7	
CDs or DVDs and their	1	7	9
cases			
Cellophane	1		
Ceramic plates	1	7	
Cereal boxes	2		
Chemicals – most HHW	5		
facilities will accept			
'unknown chemicals' if they are in a secure			
sealed chemical resistant			
container			
Cleaning products	5		
Clothing, textiles,	1	7	
blankets and fabrics			

Item	On	tions
Coat hangers	1	7
Cockroach bait – plastic	5	/
Coffee cups - disposable	1	
(including compostable		
cups)		
Coffee pods	1	11
Compact Fluorescent	5	10 15
lamps (CFLs)	C	9 11 14
Computers, peripherals and accessories	6	9 11 14
Cooking oil	1	11
Cosmetic jars	2	11
Cutlery (Metal)	1	7 11
Cutlery (Plastic)	1	
Cutlery (Wood, bamboo)	1	3
Cyanides	5	
Dirt and soil	4	6
Drink cans	2	12
Egg cartons (clean only)	2	
Electrical items/e-waste	14	
(Gaming console, VCRs		
and other household		
appliances)	-	
Engine coolants and glycols	5	
Envelopes	2	
Fertiliser	5	
Fire extinguishers – non- halon – (red) only	5	
Flammable liquids e.g.	5	
hydrocarbons and fuels		
Flammable solids	5	
Flares	5	
Fluorescent tubes,	5	10 15
light bulbs and globes (household only)		
Foam – e.g. boxes,	1	
seedling containers and	T	
meat trays		
Food scraps (Veggies,	3	4
meat, bones, dairy, egg		
shells, seafood, coffee grinds, bread)		
Food cans (steel) - please	2	
rinse	2	
Furniture	7	13 16
Garden hose	6	13

. .		
Item		tions
Gas cylinders – small	5	
household cylinders	_	
General household	5	
chemicals – e.g. cleaning products		
	٦	
Gift wrapping paper	2	
Gift wrapping plastic	1	
Glad wrap	1	
Glass bottles and jars	2	
(remove lids) – including		
broken bottles and jars		
Grease proof paper	1	
Greenwaste – e.g. lawn clippings, leaves, flower, small branches	3	4 13
Greeting cards	2	
Heavy metal compounds	5	
Helium bottles	5	6
Ice cream containers	2	
Inorganic oxidizing agents	5	
- e.g. pool chlorine		
Insecticides	5	
Jars (glass) and jar lids	2	
Kitty litter	1	
Lighter	5	
Liquid paper board	2	
Lolly wrappers	1	
-		
Long life cartons	1	
Magazines	2	
Magnets	1	
Mattresses	14	16
Meat trays	1	
Medicines / needles /	11	
sharps – take to local		
pharmacists	-	
Mercury – e.g. thermometers	5	
	1	7 1.4
Metal pots and pans	1	7 14
Milk / juice cartons (if silver lined)	1	
Milk / juice cartons (non- silver lined)	2	
Mobile phones	9	11 15
(Remember to clear		
personal data before		
dropping it off)	-	
Motor oil – up to 20 litres	6	
Motor oil – up to 60 litres	14	

Item	Op	tions
Nappies	1	
Newspapers - Clean	2	
Newspapers - Soiled	1	
Organic peroxides	5	
Paint and Paint Tins	5	
Paper (not shredded) – office	2	
Paper (shredded) – office	3	4
Paper bags	2	4
Paper towel rolls – inner	2	4
Pens and Markers	9	
(including felt tip pens, highlighters, mechanical pencils, correction tape, liquid paper, fountain pens)		
Pesticides – including Schedule X pesticides	5	
Pet food tins – clean	2	
Phone books – separate pages from the cover into magazine sized segments	2	
Pill packets (Blister pack)	1	
Pizza boxes – empty, clean	2	
Pizza boxes – dirty/soiled	3	
Plant pots (clean) – plastic only	1	8
Plant pots (clean) - ceramic	1	11
Plastic bag(s) – empty	1	
Plastic bottles – remove lids	2	

Item	Ор	tions
Plastic containers –	2	
remove lids		
Plastic containers, rigid –	2	
clean e.g. yoghurt pails,		
strawberry punnets	_	
Plastic cutlery	1	
Plastic wrapping	1	
Poisons	5	
Polystyrene	1	8 14
Pottery	1	
Printer cartridges (Ink &	9	
toner cartridge)		
Rat bait/poison	5	
Razors (disposable)	1	
Remote controls - without	1	14
batteries		
Rope - short length	1	
Rope - long length	11	13
Sanitary items	1	
Sauce bottles - please	2	
rinse and remove lid		
Shoes	1	7
Smoke detectors	5	
Soft drink bottles and	2	12
cans – remove lids		
Soft plastics	1	
Solvents	5	
Spectacles, sunglasses	11	
and reading glasses		
Steel cans	2	
Take-away food container	2	
- cardboard, clean		
Take-away food container	1	
 cardboard, food soiled 		

Item	Ор	tions	
Take-away food container - plastic, clean and rinsed	2		
Televisions (CRT TVs) – whole, undamaged	6	11 14	
Terracotta tiles / pots	1		
Timber – dark hardwoods	6	11 13	
Timber – untreated pine / lightly coloured	6	11 13	
Tissues and paper towels (without cleaning chemicals)	3		
Toilet paper rolls – inner	2		
Toothpaste and Toothbrushes	1		
Toys	1	7	
Tyres	6	11	
Toxics	5		
Tree prunings (less than 300mm diameter)	3	4 13	
USBs, hard drives and other data storage devices (Remember to wipe any personal data before dropping it off)	9		
Vacuum cleaner dust and bag	1		
Waxed cardboard	2		
Waxed/greaseproof paper (clean)	1		
White Goods	11	14 16	
Wine bottles	2		
X-rays	11		
Yoghurt containers	2		
Yoghurt pouches	1		

Key

- 1 General Waste Bin
- 2 Recycling Bin
- 3 FOGO Bin
- 4 Compost Bin / Worm Farm / Bokashi
- 5 Household Hazardous Waste (HHW) Drop-off Point
- 6 Ranford Road Resource Recovery and Waste Transfer Station 1300 422 664 (Fees may apply for some items, contact first)
- 7 Charity visit the GIV.org.au website to find a convenient location where you can donate or find a contact number to organize free home collection of larger household items
- 8 Claw Environmental 9333 4888

9	Office works (Contact first)
1(Battery / CFL Drop-off point – visit wastenet.net.au for a full list of locations
1	recycleright.wa.gov.au (Find your nearest drop-off location, fees may apply for some items, contact first)
1	containersforchange.com.au/wa to find a list of eligible drink containers and Refund Points
1	Bulk Bin Service
14	City of Belmont Drop-off Days

15 City of Belmont Civic Centre

16 On Demand Collection Service – book online via the City of Belmont's website belmont.wa.gov.au or call Veolia on 9350 7182

Waste and recycling options A-Z

Remove magnets before placing this guide in the recycling bin. Reuse the magnets or place in the general waste bin.



215 Wright Street, Cloverdale WA 6105 Locked Bag 379, Cloverdale WA 6985 Open 8:30am - 4:45pm, Monday - Friday PH: (08) 9477 7222 A/H: (08) 9477 7224

- 🔊 belmont@belmont.wa.gov.au
- belmont.wa.gov.au
- f BelmontCouncilWA
- in City-of-Belmont-WA
- CityofBelmontWA